

Low Loss Flexible LMR-240-DB Direct Burial Coax Cable Double Shielded with Black PE Jacket By The Foot

LMR-240-DB-LC





Phase Velocity 84% VoP

Max operating Frequency of 5.8 GHz

Configuration

- Low Loss Flexible Cable
- 2 Shield(s)

Features

- PE Jacket
- Max operating temperature 85°C
- Min Install Bend radius of 2.5 inches

Applications

- Antenna Installs
- RF Test systems

- · General Purpose RF Interconnect
- Laboratory applications

Description

LMR-240-DB-LC coax cable from L-com is only one of a large number of radio frequency coaxial cable types specifically stocked to be ready for quick shipment. L-com Microwave LMR-240-DB-LC coax cable is manufactured in a flexible design and has a 50 Ohm impedance. This low loss flexible 50 Ohm coax cable LMR-240-DB-LC is constructed with a 0.24 inch diameter and Black PE jacket.

LMR-240-DB-LC flexible 50 Ohm coax cable with PE jacket is rated for a 5.8 GHz maximum operating frequency. This 50 Ohm 0.24 inch diameter and low loss flexible coax cable is built with a double shield count and RF shielding of 90 dB. L-com Microwave LMR-240-DB-LC coax is constructed with PE (F) dielectric and a maximum operating temperature of 85 degrees C. Times Microwave LMR-240-DB-LC coax cable specs for this wire properties can be found on its RF coax cable LMR-240-DB-LC datasheet.

LMR-240-DB-LC cable is part of more than one million RF, microwave parts in stock at L-com. This Times Microwave low loss LMR-240-DB-LC coax cable is ready to buy and can be shipped worldwide. L-com also maintains a wide selection of other radio frequency coaxial cable types that ship same-day from our warehouse as with the rest of our other RF/microwave components.

* LMR™ is a trademark of Times Microwave Systems.


Electrical Specifications

Description	Minimum	Typical	Maximum	Units
Frequency Range	DC		5.8	GHz
Impedance		50		Ohms
Velocity of Propagation		84		%
Shielding Effectiveness	90			dB
Dielectric Withstanding Voltag	ge (DC)		1,500	Vdc
Jacket Spark			5,000	Vrms
Nominal Capacitance		24.2 [79.4]		pF/ft [pF/m]
Nominal Inductance		0.06 [0.2]		uH/ft [uH/m]
Input Power (Peak)			5.6	kWatts





Low Loss Flexible LMR-240-DB Direct Burial Coax Cable Double Shielded with Black PE Jacket By The Foot



LMR-240-DB-LC



Performance by Frequency Band

•					
F1	F2	F3	F4	F5	Units
50	150	220	450	900	MHz
1.7	3	3.7	5.3	7.6	dB/100ft
5.58	9.84	12.14	17.39	24.93	dB/100m
1,150	660	540	380	260	Watts
F6	F7	F8	F9	F10	Units
1.5	1.8	2	2.5	5.8	GHz
9.9	10.9	11.5	12.9	20.4	dB/100ft
32.48	35.76	37.73	42.32	66.93	dB/100m
200	180	170	150	100	Watts
	50 1.7 5.58 1,150 F6 1.5 9.9 32.48	50 150 1.7 3 5.58 9.84 1,150 660 F6 F7 1.5 1.8 9.9 10.9 32.48 35.76	50 150 220 1.7 3 3.7 5.58 9.84 12.14 1,150 660 540 F6 F7 F8 1.5 1.8 2 9.9 10.9 11.5 32.48 35.76 37.73	50 150 220 450 1.7 3 3.7 5.3 5.58 9.84 12.14 17.39 1,150 660 540 380 F6 F7 F8 F9 1.5 1.8 2 2.5 9.9 10.9 11.5 12.9 32.48 35.76 37.73 42.32	50 150 220 450 900 1.7 3 3.7 5.3 7.6 5.58 9.84 12.14 17.39 24.93 1,150 660 540 380 260 F6 F7 F8 F9 F10 1.5 1.8 2 2.5 5.8 9.9 10.9 11.5 12.9 20.4 32.48 35.76 37.73 42.32 66.93

Electrical Specification Notes:

- Values at 25°C, sea level.
- Attenuation = 0.242080*sqrt(FMHz) + 0.000330

Mechanical Specifications


Diameter Weight Min. Bend Radius (Installation) Min. Bend Radius (Repeated) Bending Moment Tensile Strength Elat Plate Cruch	0.24 in [6.1 mm] 0.033 lbs/ft [0.05 Kg/m] 0.75 in [19.05 mm] 2.5 in [63.5 mm] 0.25 lbs-ft [0.34 N-m] 80 lbs [36.29 kg] 20 lbs/in [0.36 Kg/mm]
Flat Plate Crush	20 lbs/in [0.36 Kg/mm]

Construction Specifications

Description	Material and Plating	Diameter	
Inner Conductor	Copper 1 Strand(s)	0.056in [1.42mm]	
Conductor Type	Solid		
Dielectric	PE (F)	0.15in [3.81mm]	
First Shield	Aluminum Tape	0.155 in [3.94 mm]	
Second Shield	Tinned Copper Braid	0.178 in [4.52 mm]	
Jacket	PE, Black	0.24in [6.1mm]	



Low Loss Flexible LMR-240-DB Direct Burial Coax Cable Double Shielded with Black PE Jacket By The Foot



LMR-240-DB-LC



Environmental Specifications

Temperature	
Operating Range	-40°C to +85°C
Installation Range	-40°C to +85°C
Storage Range	-70°C to +85°C

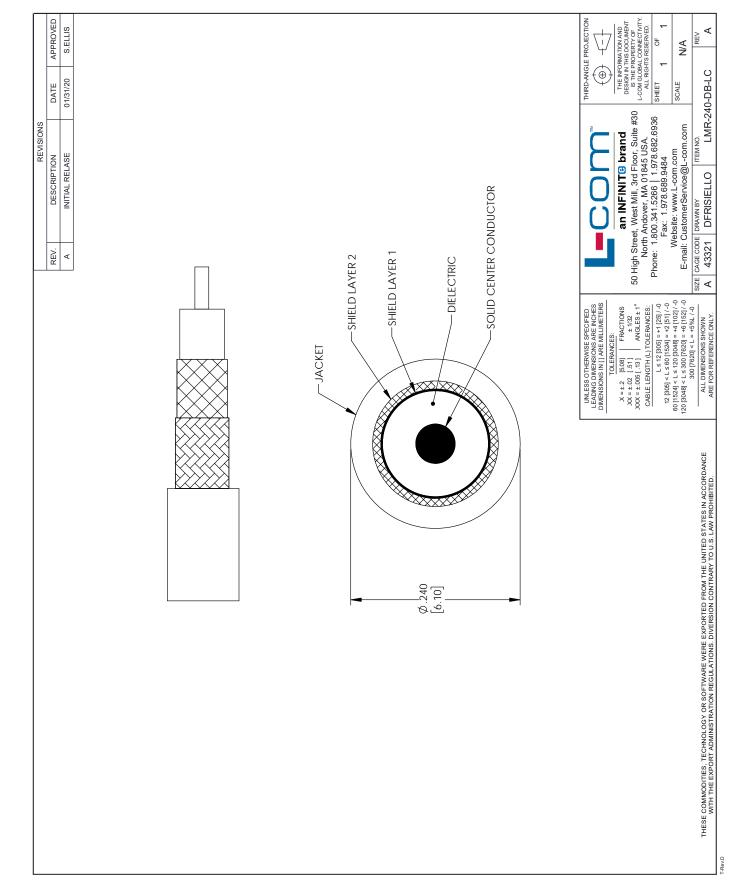
Environmental Specification Notes: Designed for indoor and outdoor use.

Compliance Certifications (see product page for current document)

Plotted and Other Data

Low Loss Flexible LMR-240-DB Direct Burial Coax Cable Double Shielded with Black PE Jacket By The Foot from L-com has same day shipment for domestic and International orders. Our portfolio includes coaxial cable assemblies, connectors, adapters and custom products as well as lightning and surge protectors, NEMA rated enclosures, and an RF product line which includes antennas, amplifiers, passive, and active components.

The information contained within this document is accurate to the best of our knowledge and representative of the part described herein. It may be necessary to make modifications to the part and/or the documentation of the part in order to impliment improvements. L-com reserves the right to make such changes as required. Unless otherwise stated, all specifications are nominal. L-com does not make any representation or warranty regarding the suitability of the part described herein for any particular purpose, and L-com does not assume liability arising out of the use of any part or document.



L-com CAD Drawing